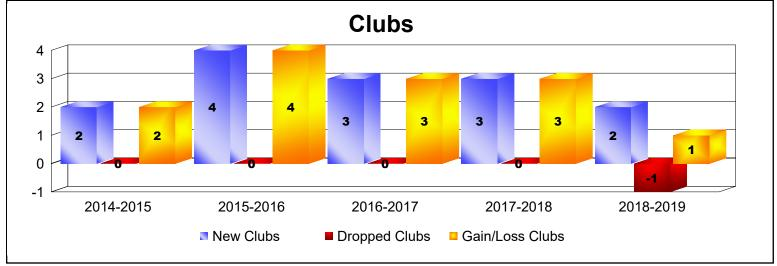
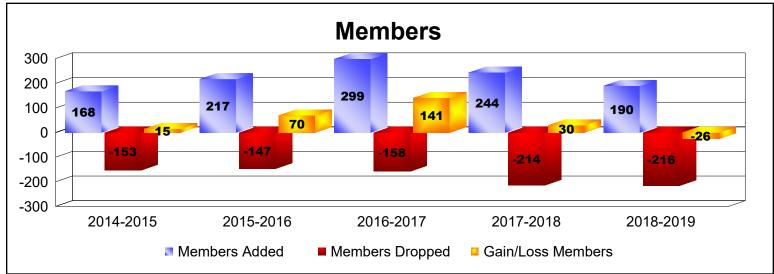
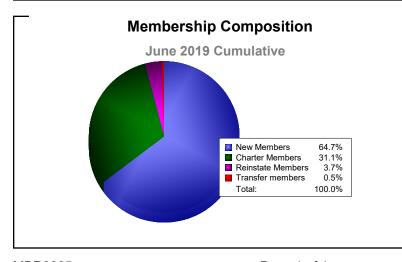
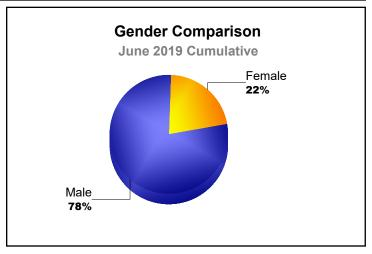
District 403 A4 As of June 2019 Cumulative

Year	New Clubs	Dropped Clubs	Gain/ Loss Clubs	New Members	Charter Members	Reinstate Members	Transfer Members	Total Member Added	Total Members Dropped	Gain/ Loss Members
2014-2015	2	0	2	107	59	2	0	168	-153	15
2015-2016	4	0	4	97	107	13	0	217	-147	70
2016-2017	3	0	3	190	88	16	5	299	-158	141
2017-2018	3	0	3	148	82	9	5	244	-214	30
2018-2019	2	-1	1	123	59	7	1	190	-216	-26
Average	3	0	3	133	79	9	2	224	-178	46









MBR0065 Page 1 of 1 10/23/2019 1:29:21PM